

## **Electric Reliability Council of Texas**

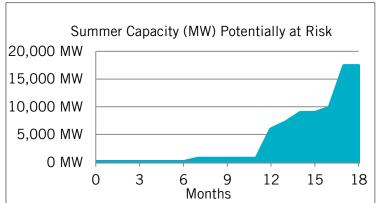
**ERCOT Drought Risk Analysis: August 2023** 

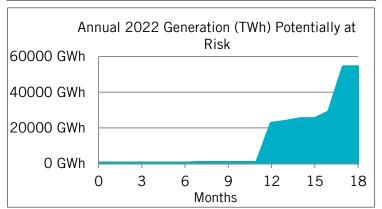
This report summarizes the results of ERCOT's drought risk prediction model for August 2023. This analysis identifies potential drought-related impacts to generation availability in the region based on a current snapshot of system conditions, and is not intended to be an exact prediction of future generator outages. ERCOT uses the results of this analysis as a signal to initiate coordination with owners of potentially affected generation capacity.

ERCOT estimates the amount of capacity and generation potentially at risk of losing water supplies within the next 18 months based on current reservoir levels, historical withdrawals under drought conditions, and a three-month weather forecast.

Generation or capacity "at-risk" refers to generation resources with water supplies at or approaching low levels (i.e., level of intake).

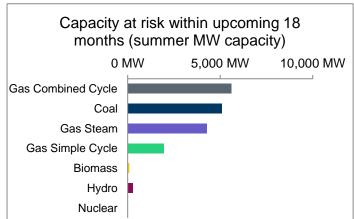
Water conditions as of August 1 indicate 36 MW of generation capacity at risk of losing water supplies due to low water levels.

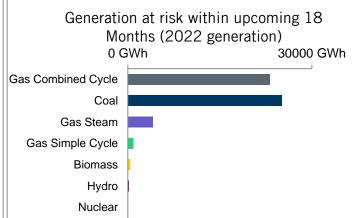




#### Footnotes:

- -The prediction is based on a August 1 snapshot of storage levels at reservoirs and aquifers and assumes a Dry Conditions three-month weather outlook (August October).
- -This report is (1) not intended to be an exact prediction of future generator outages, and (2) is used by ERCOT to initiate coordination with owners of potentially affected generation capacity.





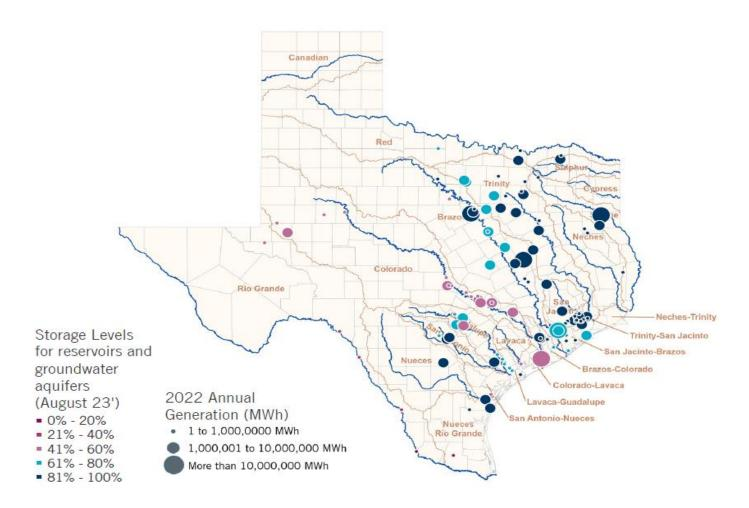


**ERCOT Drought Risk Analysis: August 2023** 

The map below shows the current reservoir or groundwater storage available in the primary reservoirs from which generating resources in the ERCOT region withdraw water.\*

Each dot on the map corresponds to a generating site, sized according to the amount of energy (MWh) provided to the grid annually in 2022, and colored according to the amount of storage currently available in the reservoir or aquifer.

### Reservoir Storage as of August 1, 2023



<sup>\*</sup>Ocean water sources are assumed to be at 100% of available storage.

Additional information about ERCOT's drought risk analysis methodology and related reports can be found at

http://www.ercot.com/gridinfo/resource



# ercot Electric Reliability Council of Texas

**ERCOT Drought Risk Analysis: August 2023** 

#### Background

When the water supply becomes "severely at-risk" (at risk within six months), the generator can still withdraw water for cooling water and other purposes. However, this is a trigger point at which the owner of the resource should evaluate mitigation options. In some cases, mitigation is not possible due to customer demand, financial, or operational constraints. In these cases, a second trigger point would occur when the water supply reaches the intake level and becomes non-operational.

Generation technology type impacts the amount of water a unit uses in the generation process and for cooling. Simple cycle power generation units generally have a much lower water consumption compared to other technologies. These generation units are included in ERCOT's drought risk analysis because there is some risk of a droughtrelated outage. However, this risk is lower for simple cycle units than for other generating technologies. Depending on the unit configuration and operating characteristics, simple cycle units continue to operate even once reservoirs or groundwater aguifers reach low water levels.

The drought model includes a weather forecast based on temperature and precipitation outlooks. The forecast (provided by the ERCOT Load Forecasting department) covers the upcoming three months and adjusts the water level drought probability curves in the drought tool.