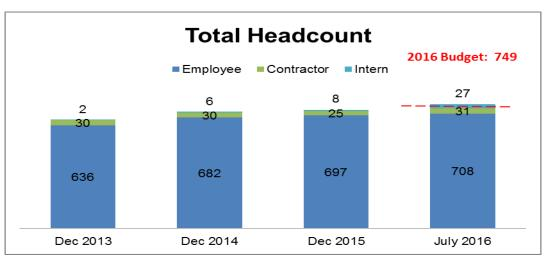


## Item 3: Human Resources (HR) Operations Report

Diane M. Williams
Vice President, Human Resources

Human Resources and Governance Committee Meeting ERCOT Public August 8, 2016

## HR Operations – Headcount Workforce Summary



YTD July 2016 Summary					
Business Area	Employee Headcount	Intern Headcount	Contractor Headcount		
COO	340	16	4		
CIO	259	6	24		
LEGAL	17	1			
COMM/GOV REL	41		1		
CFO	30	4	1		
HR	14		1		
CEO	7				
	708	27	31		



## HR Operations – New Hire Workforce Summary

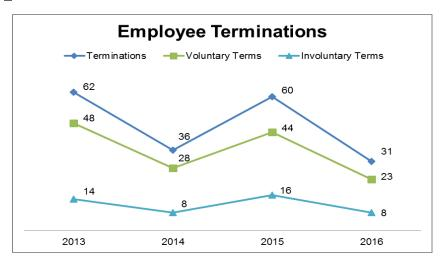


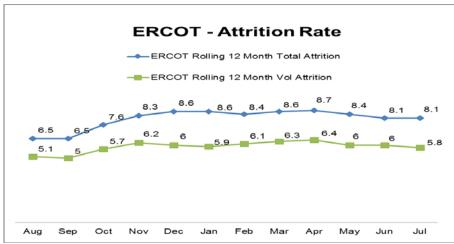
YTD July 2016 Summary				
Business Area	Employee New Hires	Intern New Hires		
COO	21	16		
CIO	12	6		
LEGAL	1	1		
COMM/GOV REL	3			
CFO	3	4		
HR	1			
CEO	1			
	42	27		

2016 Employee New Hires				
July				
Employer	City	State		
Austin Energy	Austin	TX		
Enviromedia	Cedar Park	TX		
University of Texas - Recent Grad	Austin	TX		
June				
Employer	City	State		
Brazos Electric Power Cooperative	Waco	TX		
Charles Schwab	Georgetown	TX		
Contractor Conversion	Round Rock	TX		
Contractor Conversion	Round Rock	TX		
Contractor Conversion	Georgetown	TX		
Oncor Electric Delivery Company	Austin	TX		
University of Texas	Austin	TX		



## HR Operations – Termination Workforce Summary





YTD July 2016 Terms by Tenure						
Business Area	0-3+	3+ 4+ 10+		Totals		
C00	10	4	3	17		
CIO	6		1	7		
LEGAL				0		
COMM/GOV REL	1			1		
CFO	2			2		
HR	1			1		
CEO	1	2		3		
	21	6	4	31		

YTD July 2016 Terms by Reason								
Business Area	Opportunity	Family	Location	Involuntary	Retirement	Personal	Compensation	Totals
C00	4	6		4	1	2		17
CIO	2			3	1	1		7
LEGAL								0
COMM/GOV REL				1				1
CFO	2							2
HR	1							1
CEO	2				1			3
	11	6	0	8	3	3	0	31

