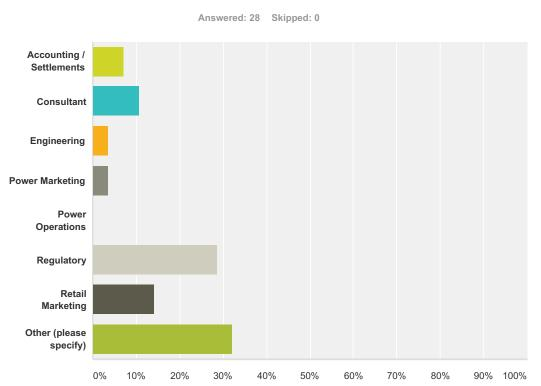


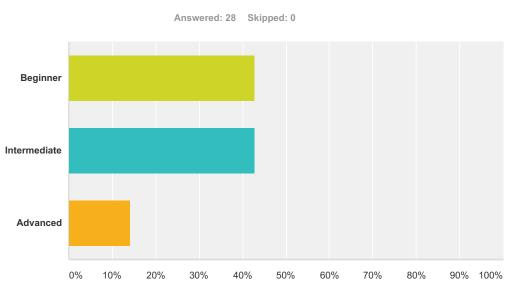
Q1	Participant	Type:
----	-------------	-------

Answer Choices	Responses	
QSE	0.00%	0
LSE/REP	32.14%	9
TDSP	14.29%	4
Resource Entity	7.14%	2
PUCT	17.86%	5
ERCOT	10.71%	3
Other (please specify)	17.86%	5
Total		28



Q2	Your	Role	
-----------	------	------	--

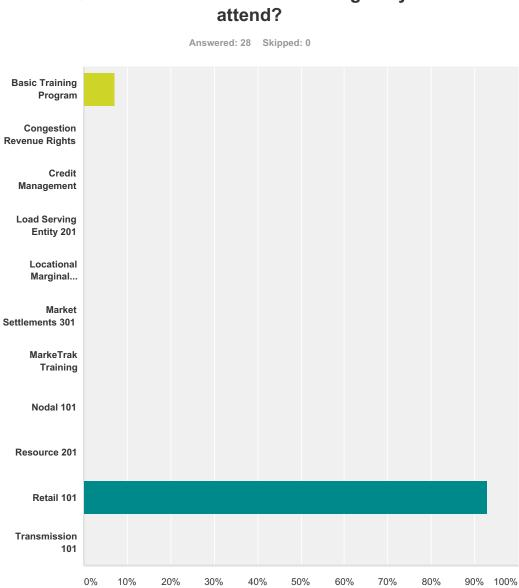
Answer Choices	Responses	
Accounting / Settlements	7.14%	2
Consultant	10.71%	3
Engineering	3.57%	1
Power Marketing	3.57%	1
Power Operations	0.00%	0
Regulatory	28.57%	8
Retail Marketing	14.29%	4
Other (please specify)	32.14%	9
Total		28



Q3 ERCOT Nodal Market knowledge

Answer Choices	Responses
Beginner	42.86% 12
Intermediate	42.86% 12
Advanced	14.29% 4
Total	28

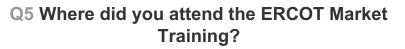
ERCOT Market framing Survey the ERCOT Market framing team appreciates you thoughts on the training you received. Your feedback assists us to improve course content and delivery. Thank you for participating in ERCOT Market Training.

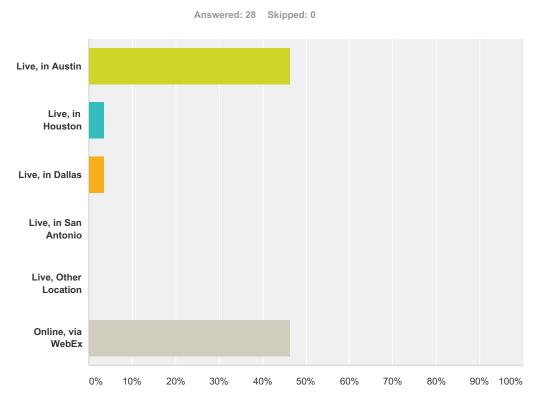


Answer Choices	Responses
Basic Training Program	7.14% 2
Congestion Revenue Rights	0.00% 0
Credit Management	0.00% 0
Load Serving Entity 201	0.00% 0
Locational Marginal Pricing	0.00% 0
Market Settlements 301	0.00% 0
MarkeTrak Training	0.00% 0
Nodal 101	0.00% 0
Resource 201	0.00% 0

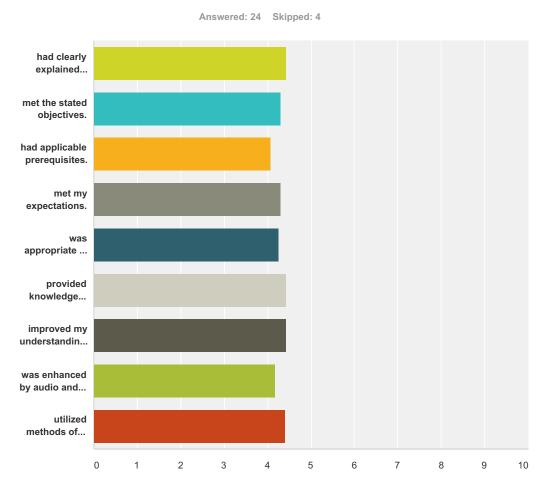
Q4 Which ERCOT Market Training did you

Retail 101	92.86% 2	26
Transmission 101	0.00%	0
Total	2	28





Answer Choices	Responses	
Live, in Austin	46.43%	13
Live, in Houston	3.57%	1
Live, in Dallas	3.57%	1
Live, in San Antonio	0.00%	0
Live, Other Location	0.00%	0
Online, via WebEx	46.43%	13
Total		28



Q6 This course

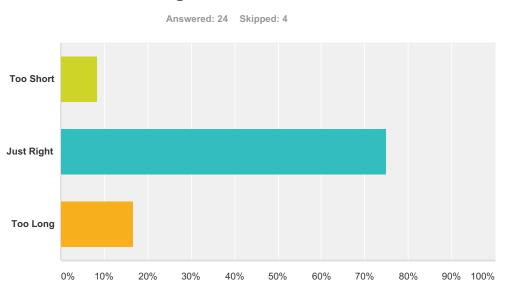
	Strongly Disagree	Disagree	Neutral	Agree	Strongly Agree	N/A	Total	Weighted Average
had clearly explained objectives.	4.17%	0.00%	0.00%	37.50%	54.17%	4.17%		
	1	0	0	9	13	1	24	4.43
met the stated objectives.	4.17%	0.00%	0.00%	50.00%	41.67%	4.17%		
	1	0	0	12	10	1	24	4.30
had applicable prerequisites.	4.17%	4.17%	4.17%	20.83%	29.17%	37.50%		
	1	1	1	5	7	9	24	4.07
met my expectations.	4.17%	0.00%	4.17%	41.67%	45.83%	4.17%		
	1	0	1	10	11	1	24	4.30
was appropriate for me, given my knowledge and	4.17%	0.00%	8.33%	37.50%	45.83%	4.17%		
experience.	1	0	2	9	11	1	24	4.26
provided knowledge and/or skills that apply to my job.	4.17%	0.00%	0.00%	37.50%	54.17%	4.17%		
	1	0	0	9	13	1	24	4.43
improved my understanding of the ERCOT Market.	4.17%	0.00%	4.17%	29.17%	58.33%	4.17%		
	1	0	1	7	14	1	24	4.43
was enhanced by audio and / or visual materials.	4.17%	0.00%	8.33%	45.83%	37.50%	4.17%		
	1	0	2	11	9	1	24	4.17
utilized methods of instruction that were appropriate for the	4.17%	0.00%	0.00%	37.50%	50.00%	8.33%		
subject matter presented.	1	0	0	9	12	2	24	4.41

Q7 What was the MOST effective aspect of this course?

Answered: 16 Skipped: 12

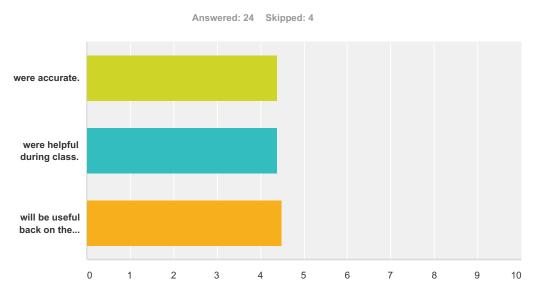
Q8 What changes would make this course a more effective learning experience?

Answered: 14 Skipped: 14



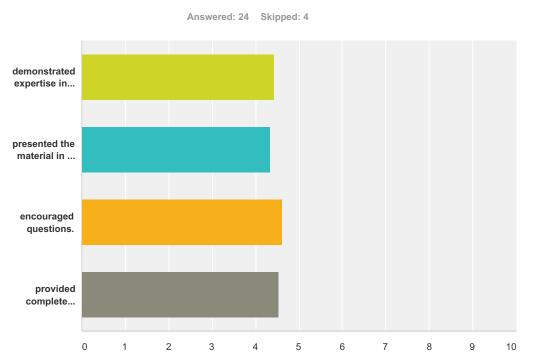
Q9 The length of this course was:

Answer Choices	Responses	
Too Short	8.33%	2
Just Right	75.00%	18
Too Long	16.67%	4
Total		24



Q10 The classroom materials ...

	Strongly Disagree	Disagree	Neutral	Agree	Strongly Agree	N/A	Total	Weighted Average
were accurate.	4.17%	0.00%	0.00%	41.67%	50.00%	4.17%		
	1	0	0	10	12	1	24	4.39
were helpful during class.	4.17%	0.00%	0.00%	41.67%	50.00%	4.17%		
	1	0	0	10	12	1	24	4.39
will be useful back on the job.	4.17%	0.00%	0.00%	33.33%	58.33%	4.17%		
	1	0	0	8	14	1	24	4.48



Q11 The course instructors ...

	Strongly Disagree	Disagree	Neutral	Agree	Strongly Agree	N/A	Total	Weighted Average
demonstrated expertise in this subject.	4.17%	0.00%	0.00%	37.50%	54.17%	4.17%		
	1	0	0	9	13	1	24	4.43
presented the material in an engaging way.	4.17%	0.00%	4.17%	37.50%	50.00%	4.17%		
	1	0	1	9	12	1	24	4.35
encouraged questions.	4.17%	0.00%	0.00%	20.83%	70.83%	4.17%		
	1	0	0	5	17	1	24	4.61
provided complete answers to questions from	4.17%	0.00%	0.00%	29.17%	62.50%	4.17%		
participants.	1	0	0	7	15	1	24	4.52

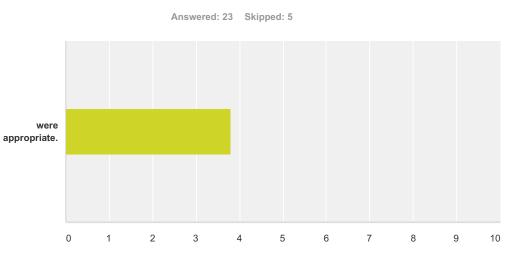
Q12 What was the MOST effective aspect of the instructors' teaching styles?

Answered: 12 Skipped: 16

Q13 What changes in instructors' teaching styles would make this course more effective?

Answered: 11 Skipped: 17

Q14 The classroom facilities ...



	Strongly Disagree	Disagree	Neutral	Agree	Strongly Agree	N/A	Total	Weighted Average
were appropriate.	4.35%	4.35%	17.39%	17.39%	26.09%	30.43%		
	1	1	4	4	6	7	23	3.81

Q15 Please list any suggestions you have for facilities improvements.

Answered: 12 Skipped: 16

Q16 What other course topics related to the ERCOT Market would you find interesting or useful.

Answered: 8 Skipped: 20