

Credit Work Group - Mock Up Financials

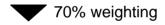
Vanessa Spells


Friday, April 25, 2008

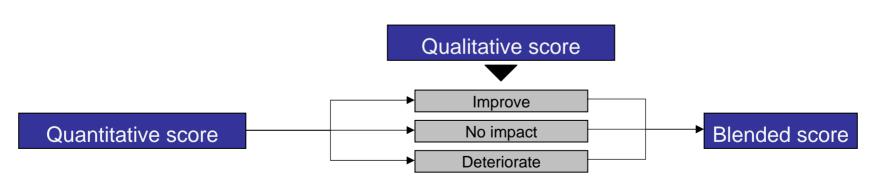
Qualitative Factors and Weights

Quantitative factors		
Proposed factor	Weight	
Working Capital/Sales	30%	
Current Ratio	10%	
Equity/Assets	20%	
EBITDA/Interest Expense	10%	
EBITDA/Sales	10%	
Net Income/Assets	10%	
Total Assets	10%	

Qualitative factors	
Proposed factor	Weight
Ability to access funding in difficult market environment	25%
Margin call and late payment history	20%
Experience of company leadership	15%
Recent growth	15%
Risk management policies and practices	10%
Quality and timeliness of reporting of financial information	10%
Length of time as QSE	5%









Financials

Rating BB

Revenue Operating Expenses Operating Income EBITDA Interest Expense Net Income	1,600,000,000.00 1,280,000,000.00 320,000,000.00 200,000,000.00 60,000,000.00 117,000,000.00
Current Assets	536,000,000.00
Non-Current Assets	1,125,200,000.00
Total Assets	1,661,200,000.00
Current Liabilities Non-Current Liabilities Total Liabilities Equity Total Equity & Liabilities	200,000,000.00 1,411,200,000.00 1,611,200,000.00 50,000,000.00 1,661,200,000.00
Quantative Factors	
Working Capital/Sales	0.21
Current Ratio	2.68
Equity/Assets	0.03
EBITDA/Interest Expense	3.33
EBITDA/Sales	0.13
Net Income/Assets	0.07
Total Assets	1,661,200,000.00



Financials

Rating BB

Revenue Operating Expenses EBITDA Interest Expense	46,300,000.00 37,040,000.00 3,000,000.00 200,000.00
Net Income Current Assets Long-term Assets Total Assets	2,200,000.00 9,400,000.00 800,000.00 10,200,000.00
Current Liabilities Long-term Liabilities Total Liabilities Equity Total Equity & Liabilities	7,000,000.00 600,000.00 7,600,000.00 2,600,000.00 10,200,000.00
Quantative Factors Working Capital/Sales Current Ratio Equity/Assets EBITDA/Interest Expense EBITDA/Sales Net Income/Assets Total Assets	0.05 1.34 0.25 15.00 0.06 0.22 10,200,000.00



Financials

Rating B

Revenue Operating Expenses Operating Income EBITDA Interest Expense Net Income	16,200,000.00 12,960,000.00 3,240,000.00 (500,000.00) 200,000.00 (1,000,000.00)
Current Assets Non-Current Assets	5,800,000.00 200,000.00
Total Assets	6,000,000.00
Current Liabilities Non-Current Liabilities	7,000,000.00 800,000.00
Total Liabilities	7,800,000.00
Total Equity	(1,800,000.00)
Total Liabilities & Equity	6,000,000.00
Quantative Factors	
Working Capital/Sales	(0.07)
Current Ratio	0.83
Equity/Assets	(0.30)
EBITDA/Interest Expense	(2.50)
EBITDA/Sales	(0.03)
Net Income/Assets	(0.17)
Total Assets	6,000,000.00



Questions?